



PRODUCT CATALOG

GISTPRODUCTS.COM

NEW PRODUCTS







Gist is always designing & searching for iconic and creative objects to compliment your space. We have added over 20 new designs for 2019 to help you create the perfect environment.








THE GIST COLOR PALETTE

TEXTURED VS SMOOTH

Select colors in the Gist Color Palette are offered in two different finishes. "T" for Textured and "S" for Smooth. Each palette has an indicator determining which finishes they are offered in.



NATURAL colors





linear fountain - page 21

STAIN colors





Years of research has yielded a color palette to compliment and beautify any environment. Every design can be matched with any color from the Gist palette. If your Gist dealer does not have the item in your chosen color, the Gist artisans can create your selection immediately.

ACRYLIC colors





sanctuary 2





sku: G-SANC-2 height: 18 in. width: 38 3/4 in. depth: 38 3/4 in. weight: 166 lbs. color shown: ash

sanctuary 1



sku: G-SANC-1 height: 16 in. width: 56 in. depth: 38 in. weight: 365 lbs. color shown: ash



oblique rectangular fire table



sku: G-ORFT603018 height: 18 in. width: 60 in. depth: 30 in. weight: 283 lbs. color shown: custom

oblique square fire table



sku: G-OSFT4818 height: 18 in. width: 48 in. depth: 48 in. weight: 367 lbs. color shown: custom

oblique round fire table



sku: G-ROFT4418
height: 18 in.
width: 44 in.
depth: 44 in.
weight: 256 lbs.
color shown: custom

i fountain with fire



sku: G-III w/ fire height: 59 in. width: 32 in. depth: 32 in. weight: 400 lbs. color shown: popoli

double oblique fountain with fire



sku: G-OBDF w/ fire height: 50 in. width: 43 in. depth: 43 in. weight: 805 lbs. color shown: agnone

propane tank holder



sku: G-SANC-LPTE
height: 21 in.
width: 19 1/2 in.
depth: 19 1/2 in.
weight: 141 lbs.
color shown: custom




THE GIST GLASS PALETE

BEADED




BROKEN



LARGE REFLECTIVE



SMALL REFLECTIVE



MEDIA





FIRE ACCESSORIES

LIDS & WINDSHIELDS



lids

sku: see price sheet for details Stainless steel lids for round, square or linear fire pits. Protect your pan, ignition system & media from the elements.



windshields

sku: see price sheet for details Heavy duty 1/4" heat resistant tempered glass. Lated polished chrome hardware & rubber feet for stability.

VALVES & SHUT OFFS



estop 1 hour

sku: G-ESTOP1-0H Mechanical timer with manual emergency shut off. 1 hour countdown timer.



estop 2.5 hour

sku: G-ESTOP2-5H Mechanical timer with manual emergency shut off. 2.5 hour countdown timer.



key valve

sku: G-KV-PC-12 High capacity straight key valve. 350,000 btu @ 1/2 PSI

HOSES & REGULATORS



lp quick disconnect kit

sku: G-LPQDK Liquid propane quick disconnect kit. Includes grey PVC hose with quick disconnect fittings and liquid propane regulator. Rated at 80,000 btu



quick disconnect hose

sku: G-LPRK Liquid propane quick disconnect kit. Includes grey PVC hose with quick disconnect fittings. Rated at 80,000 btu



lp regulator

sku: G-12QDK liquid propane regulator, adapter & acme quick connect. Rated at 100,000 btu



Ip hose & regulator

sku: G-32LPHRK/G-60LPHRK 32 or 60 ft hose and regulator kit rated at 130,000 btu



alaster



sku: G-ALSTR
height: 30 in.
width: 32 in.
depth: 32 in.
weight: 533 lbs.
color shown: absolute

nova



sku: G-NVAF height: 44 in. width: 52 in. depth: 52 in. weight: 685 lbs. color shown: orlona

scallop monolith



sku: G-SMON height: 56 in. width: 32 in. depth: 32 in. weight: 315 lbs. color shown: sierra

ARTFUL SUGGESTION

Fountains really command attention in a space, so don't hide your fountain. Use your fountain to create a point of interest outside the front door of your home, or make the fountain a destination for a garden path.

daccapo



sku: G-DCCP height: 48 in. width: 48 in. depth: 28.5 in. weight: 650 lbs. color shown: sierra

ribbed monolith



sku: G-RMON height: 54 in. width: 32 in. depth: 32 in. weight: 491 lbs. color shown: ancient

zig zag



sku: G-ZGZG
height: 64 in.
width: 46 in.
depth: 35 in.
weight: 500 lbs.
color shown: sierra

mini vortex with ball



sku: G-VRTX-MINI-B12

height: 51 in.
width: 34 in.
depth: 29 in.
weight: 342 lbs.
color shown: almond

mini vortex



sku: G-VRTX-MINI
height: 41 in.
width: 34 in.
depth: 29 in.
weight: 322 lbs.
color shown: almond

twelve-side



sku: G-TWLV
height: 42 in.
width: 42 in.
depth: 42 in.
weight: 477 lbs.
color shown: sierra

vortex



sku: G-VRTX
height: 50 in.
width: 42 in.
depth: 42 in.
weight: 507 lbs.
color shown: sierra

falls fountain



sku: G-FLLS
height: 27 in.
width: 46 in.
depth: 35 in.
weight: 599 lbs.
color shown: custom

bello



sku: G-BELLO
height: 67 in.
width: 48 in.
depth: 48 in.
weight: 800 lbs.
color shown: ancient





trophy



sku: G-TRPH
height: 51 in.
width: 29 in.
depth: 29 in.
weight: 900 lbs.
color shown: chestnut

rocket



sku: G-RCKT
height: 53 in.
width: 32 in.
depth: 32 in.
weight: 552 lbs.
color shown: chestnut

guillotine



sku: G-GLLTN
height: 45 in.
width: 32 in.
depth: 22 in.
weight: 550 lbs.
color shown: chestnut

saucer



sku: G-SCRF
height: 42 in.
width: 43 in.
depth: 43 in.
weight: 459 lbs.
color shown: sierra

canister



sku: G-CANF
height: 52 in.
width: 36 in.
depth: 36 in.
weight: 310 lbs.
color shown: absolute

hierarchy



sku: G-HRCHY
height: 53 in.
width: 35 in.
depth: 46 in.
weight: 600 lbs.
color shown: rustic

vertical canyon



sku: G-VRCY
height: 63 in.
width: 36 in.
depth: 24 in.
weight: 400 lbs.
color shown: custom

NOTE: This is a wall fountain

art



sku: G-ARPF
height: 51 in.
width: 25 in.
depth: 12 in.
weight: 231 lbs.
color shown: sierra

NOTE: This is a wall fountain

honey pot



sku: G-HNPF
height: 56 in.
width: 25 in.
depth: 24 in.
weight: 291 lbs.
color shown: standard

NOTE: This is a wall fountain

moon



sku: G-MNFTN
height: 57 in.
width: 30 in.
depth: 18 in.
weight: 356 lbs.
color shown: sierra

athena




sku: G-ATHE
height: 61 in.
width: 32 in.
depth: 32 in.
weight: 249 lbs.
color shown: sierra

bell



sku: G-BELL
height: 22 in.
width: 36 in.
depth: 36 in.
weight: 362 lbs.
color shown: charcoal





monolith with ball



sku: G-MONF-BALL
height: 73 in.
width: 32 in.
depth: 32 in.
weight: 536 lbs.
color shown: sierra

monolith



sku: G-MONFL
height: 59 in.
width: 32 in.
depth: 32 in.
weight: 493 lbs.
color shown: sierra

block



sku: G-BLKF height: 26 in. width: 32 in. depth: 32 in. weight: 369 lbs. color shown: sierra

joli



sku: G-JOLI
height: 28 in.
width: 32 in.
depth: 32 in.
weight: 400 lbs.
color shown: charcoal

linear



sku: G-LINF
height: 27 in.
width: 46 in.
depth: 35 in.
weight: 532 lbs.
color shown: sierra
available with 18" sphere

albero



sku: G-ALB
height: 53 1/2 in.
width: 44 in.
depth: 32 in.
weight: 683 lbs.
color shown: raw

obtuse



sku: G-OBTF height: 26 in. width: 32 in. depth: 32 in. weight: 460 lbs. color shown: sierra

double obtuse



sku: G-OBTDF height: 42 in. width: 32 in. depth: 32 in. weight: 550 lbs. color shown: sierra

obtuse with ball



sku: G-OBTF-B24
height: 44 in.
width: 32 in.
depth: 32 in.
weight: 502 lbs.
color shown: sierra



◀ fountain squared

sku: G-OBTCF
height: 41.5 in.
width: 20 in.
depth: 20 in.
weight: 280 lbs.
color shown: sierra

ARTFUL SUGGESTION

Carry over the look and feel of your Gist fountain to other areas of your patio or yard. For example, arrange Jug Planters throughout your space to compliment the Tri-Level Jug Fountain you've selected.





double oblique



sku: G-OBDF height: 50 in. width: 43 in. depth: 43 in. weight: 805 lbs. color shown: sierra

oblique with ball



large small sku: G-OBSF-BALL G-OBLF-BALL height: 42 in. 65 in. width: 32 in. 43 in. depth: 32 in. 43 in. weight: 417 lbs. 832 lbs. color shown: sierra sierra

oblique



small large G-OBSF G-OBLF sku: height: 25 in. 36 in. width: 32 in. 43 in. depth: 32 in. 43 in. weight: 374 lbs. 693 lbs. color shown: sierra sierra

obelisk fountain



sku: G-EGYF
height: 57 in.
width: 32 in.
depth: 32 in.
weight: 380 lbs.
color shown: dark ancient

tower



sku: G-TWRF
height: 58 in.
width: 35 in.
depth: 34 in.
weight: 496 lbs.
color shown: desert rose

i with ball



sku: G-IIIF-BALL
height: 73 in.
width: 32 in.
depth: 32 in.
weight: 439 lbs.

color shown: ancient (i) / sierra (ball)

i



sku: G-IIIF
height: 59 in.
width: 32 in.
depth: 32 in.
weight: 396 lbs.
color shown: ancient

spire with ball



sku: G-SPIF-BALL
height: 73 in.
width: 21 in.
depth: 21 in.
weight: 486 lbs.
color shown: desert rose

ARTFUL SUGGESTION

The colors of your yard or garden are of your own choosing. Your fountain selection isn't limited to design only. You pick the color. The Gist Color Palette allows you to select a color which compliments your fountain's surroundings.

mini i with ball



sku: G-IIIF-MINI-B12
height: 59 in.
width: 32 in.
depth: 32 in.
weight: 352 lbs.
color shown: amatrice

mini i



sku: G-IIIF-MINI
height: 47 in.
width: 32 in.
depth: 32 in.
weight: 332 lbs.
color shown: popoli

spire



sku: G-SPIF
height: 59 in.
width: 21 in.
depth: 21 in.
weight: 442 lbs.
color shown: desert rose





jug



sku: G-JUG height: 30 in. width: 36 in. depth: 36 in. weight: 370 lbs. color shown: sierra

bi-level jug



sku: G-BI-JUG-N height: 50 in. width: 36 in. depth: 36 in. weight: 440 lbs. color shown: sierra

bi-level jug with planter



sku: G-BI-JUG height: 50 in. width: 36 in. depth: 36 in. weight: 440 lbs. color shown: sierra

tri-level jug with planter

sku: G-TRI-JUG height: 63.5 in. width: 36 in. depth: 36 in. weight: 490 lbs. color shown: sierra

ARTFUL SUGGESTION

Gist fountains aren't just for the backyard. Place a Ball and Bowl Fountain at the center of a circular driveway, or place matching fountains at either side of the entrance to your property to increase curb appeal.



large olive jar



sku: G-OLLJF
height: 56 in.
width: 42 in.
depth: 42 in.
weight: 727 lbs.
color shown: sierra

small olive jar



sku: G-OLSJF height: 45 in. width: 35 in. depth: 35 in. weight: 453 lbs. color shown: sierra

steam



sku: G-STMFTN
height: 55 in.
width: 36 in.
depth: 36 in.
weight: 400 lbs.
color shown: sierra

ripple vase




sku: G-OLMJF
height: 42 in.
width: 42 in.
depth: 42 in.
weight: 641 lbs.
color shown: ancient

greek jar fountain



sku: G-GRKJF
height: 30 in.
width: 24 in.
depth: 24 in.
weight: 152 lbs.
color shown: ancient





large vase with wok



sku: G-VSLF-WOK height: 61.75 in. width: 48 in. depth: 48 in. weight: 603 lbs. color shown: ancient available as vessel only (VSLF)

small vase




sku: G-VSSF height: 45 in. width: 32 in. depth: 32 in. weight: 279 lbs. color shown: desert rose

mini vase



sku: G-VSMF height: 35 in. width: 24 in. depth: 24 in. weight: 152 lbs. color shown: dark ancient

merritt



G-MERRI sku: height: 31 in. width: 24 in. depth: 24 in. weight: 320 lbs. color shown: celano

trunk



sku: G-TRNK-FTN height: 51 in. width: 42 in. depth: 42 in. weight: 715 lbs. color shown: sierra

eminent



sku: G-EMNT height: 55.25 in. width: 23 in. depth: 23 in. weight: 294 lbs. color shown: ancient

marinus



sku: G-MRNS height: 48 in. width: 14.5 in. depth: 14.5 in. weight: 248 lbs. color shown: sierra

includes scrolls on bottom of ball (not pictured)

liveo



sku: G-LIVO
height: 48 in.
width: 27 in.
depth: 27 in.
weight: 596 lbs.
color shown: chestnut



venetian

sku: G-VNTN
height: 45 in.
width: 52 in.
depth: 52 in.
weight: 600 lbs.
color shown: sierra

ARTFUL SUGGESTION

Surround your fountain with foliage, and enjoy the textured sounds of the water flowing in the shade of a grape or jasmine canopy. The sunlight will penetrate the vines, sprinkling the fountain with cooling shadows and sparkling highlights.





drum



sku: G-DRUMF height: 45 in. width: 36 in. depth: 36 in. weight: 515 lbs. color shown: sierra

hybrid 2-part



sku: G-HYBRD-2 height: 36 in. width: 20 in. depth: 42 in. weight: 340 lbs. color shown: rodda bronze

hybrid 3-part



sku: G-HYBRD-3
height: 54 in.
width: 24 in.
depth: 65 in.
weight: 603 lbs.
color shown: rodda bronze

buddha head fountain (large)



sku: G-BHEAD-FTN-LARGE

height: 38 in.
width: 75 in.
depth: 29 in.
weight: 522 lbs.
color shown: rodda bronze

buddha fountain



sku: G-BUDF
height: 50 in.
width: 31 in.
depth: 17 in.
weight: 244 lbs.
color shown: ancient

NOTE: this is a wall fountain

carafe



sku: G-MKJF
height: 65 in.
width: 29 in.
depth: 30 in.
weight: 343 lbs.
color shown: standard

NOTE: this is a wall fountain

water trough



sku: G-WTR-TRGH
height: 61 in.
width: 48 in.
depth: 18 in.
weight: 441 lbs.
color shown: sierra




◀ lion


sku: G-LONF
height: 60 in.
width: 34 in.
depth: 18 in.
weight: 240 lbs.
color shown: standard

NOTE: this is a wall fountain

ARTFUL SUGGESTION

Suppose your entry way appears too narrow to furnish. Consider a wall fountain. Wall fountains are space-savers. They do so much in hallways to convert a traffic area into your favorite part of the house.





ion



sku: G-INFN
height: 53 in.
width: 27 in.
depth: 27 in.
weight: 167 lbs.
color shown: celano

tagai



sku: G-TGAF height: 59 in. width: 23 in. depth: 23 in. weight: 500 lbs. color shown: custom

lady



sku: G-LDYF
height: 51 in.
width: 32 in.
depth: 32 in.
weight: 270 lbs.
color shown: ancient

augusta



sku: G-AGSTA
height: 48 in.
width: 24 in.
depth: 24 in.
weight: 191 lbs.
color shown: celano


pillar



sku: G-PLLR-FTN
height: 48 in.
width: 33 in.
depth: 33 in.
weight: 277 lbs.
color shown: atri

NOTE: width / depth measures bowl section

ball and bowl




sku: G-48F/WLKP-72
height: 59 in.
width: 72 in.
depth: 72 in.
weight: 1310 lbs.
color shown: custom

ball and wok



sku: G-30F/WK-48
height: 34 in.
width: 48 in.
depth: 48 in.
weight: 260 lbs.
color shown: sierra

ball and ring base




sku: G-30F/BFBASE
height: 36 in.
width: 36 in.
depth: 36 in.
weight: 423 lbs.
color shown: desert rose

ARTFUL SUGGESTION

Light is a compliment to any Gist fountain. Sunshine or the glow of a thoughtfully positioned light will accentuate the motion of the water traveling over the fountain's surface. The sight and sounds of the elements working in orchestra can be dramatic.

mini rubix and wok



sku: G-RUBF-MINI
height: 23.25 in.
width: 36 in.
depth: 36 in.
weight: 151 lbs.
color shown: atri

NOTE: available with 18 in. riser

small wok with pedestal



sku: G-SMWOK-PED height: 21.25 in. width: 24 in (wok) 12 ir

width: 24 in. (wok) 12 in. (pedestal) depth: 24 in. (wok) 12 in. (pedestal)

weight: 65 lbs. color shown: amatrice

rubix and wok



height: 40 in.
width: 48 in.
depth: 48 in.
weight: 338 lbs.
color shown: sierra





colonial



sku: G-COLO-FTN
height: 48 in.
width: 44 in.
depth: 44 in.
weight: 520 lbs.
color shown: celano

fiore



sku: G-FIO-FTN
height: 52 in.
width: 15 in.
depth: 33.5 in.
weight: 410 lbs.
color shown: sierra

pompei



sku: G-POM-FTN
height: 50 in.
width: 48 in.
depth: 26 in.
weight: 750 lbs.
color shown: absolute

tuscany without riser



sku: G-TUS-WO-RISER
height: 40 in.
width: 48 in.
depth: 48 in.
weight: 319 lbs.
color shown: armatrice

ridgeway



sku: G-RID-FTN
height: 50 in.
width: 33 in.
depth: 33 in.
weight: 490 lbs.
color shown: popoli

canal bench



sku: G-CAN
height: 32 in.
width: 63 in.
depth: 32 in.
weight: 455 lbs.
color shown: absolute

NOTE: dimensions and weight per piece

moris bench



sku: G-MOR
height: 18 in.
width: 58 in.
depth: 20 in.
weight: 330 lbs.
color shown: absolute

gist bench



sku: G-BENCH
height: 18 in.
width: 60 in.
depth: 20 in.
weight: 441 lbs.
color shown: chestnut

vienna bench



sku: G-VIE
height: 16 in.
width: 68 in.
depth: 16 in.
weight: 300 lbs.
color shown: ash gray



veneto bench



sku: G-VEN
height: 32 in.
width: 72 in.
depth: 32 in.
weight: 430 lbs.
color shown: rustic



avalon bench



sku: G-AVA
height: 32 in.
width: 59.5 in.
depth: 24.5 in.
weight: 380 lbs.
color shown: ancient

poltrona lounge chair



sku: G-POLTR
height: 26 in.
width: 22 in.
depth: 76 in.
weight: 170 lbs.
color shown: raw

piazza table with stools



sku: G-PIAZZA-4STOOL

height: 30 1/2 in. width: 42 in. depth: 42 in. weight: 712 lbs. color shown: raw

piazza bistro table with stools



sku: G-PIAZZA-BISTR-4STOOL

height: 42 1/2 in. width: 42 in. depth: 42 in. weight: 1051 lbs. color shown: raw





sitting buddha sculpture



sku: G-BUDS
height: 31 in.
width: 21 in.
depth: 18 in.
weight: 200 lbs.
color shown: sierra

big buddha sculpture



sku: G-BIG BUD
height: 77 in.
width: 55 in.
depth: 40 in.
weight: 500 lbs.
color shown: absolute

obelisk statue



sku: G-EGYF-ST height: 49 in. width: 12 in. depth: 12 in. weight: 115 lbs. color shown: dark ancient




■ buddha head sculpture - large/small

	large	small
sku:	G-BHEAD-LARGE	G-BHEAD
height:	46 in.	30 in.
width:	27 in.	16 in.
depth:	21 in.	15 in.
weight:	200 lbs.	89 lbs.
color shown:	sierra	sierra

NOTE: pedestal sold separately small Buddha head (G-BHEAD) shown

amphora pedestal



sku: G-AMPH-PED height: 21.5 in. width: 11.5 in. depth: 11.5 in. weight: 40 lbs. color shown: sierra

caspian table



sku: G-CASP height: 13.5 in. width: 28 in. depth: 28 in. weight: 254 lbs. color shown: rustic

tiki statue - small



sku: G-TKKI-S height: 96 in. width: 34 in. depth: 11 in. weight: 800 lbs. color shown: custom

spheres >

sku: color shown:	G-BALL assorted
diameter	weight
12 in.	22 lbs.
18 in.	43 lbs.
24 in.	100 lbs.
30 in.	138 lbs.
36 in.	160 lbs.
48 in.	300 lbs.

ARTFUL SUGGESTION

Tiki statues by Gist establish a Polynesian theme as courtyard centerpieces or garden accents—but they don't just look good outside. Decorate with a Gist Tiki indoors.







alora planter



sku: G-AL
height: 8 in.
width: 24 in.
depth: 7 in.
weight: 25 lbs.
color shown: chestnut

bliss planter



sku: G-BLI
height: 17 in.
width: 27 in.
depth: 17 in.
weight: 91 lbs.
color shown: celano

corso planter



sku: G-COR height: 27 in. width: 18 in. depth: 15 in. weight: 60 lbs. color shown: absolute

ARTFUL SUGGESTION

Planters like Gist's Dalton or Corso planters are beautiful by themselves, but don't miss an opportunity to accent an entrance with a pair of planters or create a dramatic approach to a home or business with rows of planters, leading visitors to the front door.

augusto planter



sku: G-AUGU
height: 12 in.
width: 18 in.
depth: 14in.
weight: 20 lbs.
color shown: popoli

piazza planter - medium



sku: G-PIAZZA-PLT-MD height: 30 in. width: 16 in. depth: 16 in.

weight: 162 lbs. color shown: super white

piazza planter - small



sku: G-PIAZZA-PLT-SM height: 18 in. width: 16 in. depth: 16 in. weight: 100 lbs. color shown: super white

doloroga planter



sku: G-DOLO
height: 17 in.
width: 42 in.
depth: 42 in.
weight: 282 lbs.
color shown: rustic

fermi planter



sku: G-FER
height: 12 in.
width: 45 in.
depth: 45 in.
weight: 286 lbs.
color shown: agnone

mazzini planter



sku: G-MAZZ
height: 17 in.
width: 26 in.
depth: 22 in.
weight: 45 lbs.
color shown: absolute

madrid planters



small large G-MADR-S G-MADR-L sku: height: 18 in. 24 in. width: 37 in. 43 in. depth: 37 in. 43 in. 215 lbs. weight: 150 lbs. color shown: wheat wheat

ARTFUL SUGGESTION

Many of our planter designs and finishes match our fountains, benches and bars.

Decorate patios, pool areas and yards with Gist products, which are designed to match.





oblique planters



medium large G-OBMP G-OBLP sku: height: 18 in. 28 in. width: 24 in. 35 1/2 in. depth: 24 in. 35 1/2 in. weight: 162 lbs. 210 lbs. color shown: ancient ancient

sacra planter



sku: G-SAC
height: 35 in.
width: 54 in.
depth: 30 in.
weight: 346 lbs.
color shown: absolute

sienna planter



small large G-SIE-S G-SIE-L sku: height: 10 1/2 in. 14 in. width: 50 in. 34 in. depth: 34 in. 50 in. 150 lbs. 250 lbs. weight: color shown: custom custom

ARTFUL SUGGESTION

Gist designs planters of varying height, allowing you to show the color and texture of your flowers and plants at every level. Let the beauty of your plants and flowers show from head to toe.

weave planter



sku: G-WEA
height: 17 in.
width: 25 in.
depth: 25 in.
weight: 303 lbs.
color shown: atri

twelve sided planter



sku: G-TWLV-PL
height: 15 in.
width: 30 in.
depth: 30 in.
weight: 153 lbs.
color shown: super white

modern rectangular planter



 sku:
 G-MDS183621

 height:
 21 in.

 width:
 36 in.

 depth:
 18 in.

 weight:
 492 lbs.

color shown: super white w/ textured

harvest planter



sku: G-HRVP
height: 27 in.
width: 22 in.
depth: 22 in.
weight: 160 lbs.
color shown: custom

wok planter with pedestal



small large G-WLKP-24 G-WLKP-32 sku: height: 9 in. 12 in. width: 24 in. 32 in. depth: 24 in. 32 in. weight: 75 lbs. 85 lbs. color shown: ancient ancient

classic wall planter



sku: G-GRMB height: 34 in. width: 34 in. depth: 20 in. weight: 200 lbs. color shown: ancient

ovate planter



sku: G-OVTP
height: 18 in.
width: 24 in.
depth: 24 in.
weight: 146 lbs.
color shown: custom

ARTFUL SUGGESTION

Gist's Classic Wall Planter allows you to bring color and texture into walkways, patios, courtyards and hallways, where you want the beauty planted without giving up precious space or getting in the way.





majestic planter - large



sku: G-MJSP-LG height: 31.5 in. width: 44 in. depth: 44 in. weight: 400 lbs. color shown: custom

majestic planter - medium



sku: G-MJSP-MD height: 19 in. width: 36 in. depth: 36 in. weight: 264 lbs. color shown: custom

majestic planter - small



sku: G-MJSP-SM height: 17 in. width: 43.5 in. depth: 43.5 in. weight: 200 lbs. color shown: custom

ARTFUL SUGGESTION

Magestic planters provide matching opportunities to bring in color to any space and at any level. Place large Magestic planters on the ground to bring flowers and foliage closer to the eye. Put small Magestic planters up high without ruining long vistas.

ovale planter - large



sku: G-OVAL-LG height: 21 in. width: 48 in. depth: 32 in. weight: 194 lbs. color shown: atri

ovale planter - medium



sku: G-OVAL-MD
height: 15 in.
width: 36 in.
depth: 24 in.
weight: 98 lbs.
color shown: absolute

ovale planter - small



sku: G-OVAL-SM height: 10 in. width: 24 in. depth: 16 in. weight: 38 lbs. color shown: popoli

teacup planter



sku: G-TCPP
height: 13 in.
width: 24 in.
depth: 24 in.
weight: 106 lbs.
color shown: atri

dolabra planter



sku: G-DOLB-PL
height: 21 in.
width: 16 in.
depth: 16 in.
weight: 119 lbs.
color shown: rustic

amphora planter



sku: G-AMPH-PL
height: 60 in.
width: 20 in.
depth: 20 in.
weight: 114 lbs.
color shown: sierra

ARTFUL SUGGESTION

Gist planters with a tall, slender profile are perfect for leggy plants, whose tendrils can extend toward the ground and show their blossoms beyond the tip-top of the planter. The Quirnali planter's broad top lip is perfect for plants, that light to hang.

mungo planter



sku: G-MNPL
height: 33.5 in.
width: 44 in.
depth: 30 in.
weight: 600 lbs.
color shown: red rock

quirnali planters



small large G-QRNLI-L G-QRNLI-S sku: height: 33 in. 22 in. width: 12.5 in. 19 in. depth: 12.5 in. 19 in. weight: 82 lbs. 103 lbs. color shown: celano celano





taranto planter



sku: G-TRNT-40
height: 40 in.
width: 40 in.
depth: 40 in.
weight: 300 lbs.
color shown: straw

napoli planter



sku: G-NPLI-44
height: 44 in.
width: 38 in.
depth: 38 in.
weight: 400 lbs.
color shown: straw

prato planter



sku: G-PRTO-60
height: 60 in.
width: 40 in.
depth: 40 in.
weight: 500 lbs.
color shown: red rock



■ wok planters

G-WKLP-36 sku: G-SMWK-24 height: 6 in. 8.5 in. width: 24 in. 36 in. depth: 24 in. 36 in. weight: 26 lbs. 75 lbs. color shown: sea salt sea salt

NOTE: available in 48 in. & 60 in.

INDEX

fire

double oblique fountain with fire	page 8
l fountain with fire	page 8
oblique rectangular fire table	page 8
oblique round fire table	page 8
oblique square fire table	page 8
propane tank holder	page 8
sanctuary 1	page 7
sanctuary 2	page 7
sanctuary 3	page 6
vortex fountain with fire	page 9

fountains

alaster	page 13
alaster with ball	page 12
albero	page 21
amphora fountain	page 31
art	page 18
athena	page 18
augusta	page 41
ball and bowl	page 42
ball and ring base	page 42
ball and wok	page 42
bell	page 18
bello	page 14
bi-level jug	page 29
bi-level jug with planter	page 29
block	page 21
block with ball	page 20
buddha fountain	page 38
buddha head fountain (large)	page 37
buddha head fountain (small)	page 39
canister	page 17
carafe	page 38
colonial	page 45
cresere	page 35
daccapo	page 13
double oblique	page 25
$\ double\ oblique\ fountain\ with\ fire$	page 8
double oblique with ball	page 24
double obtuse	page 22
double obtuse with ball	page 23
drum	page 37

eminent	page 34
falls fountain	page 14
fiore	page 45
flourish	page 16
fountain squared	page 22
genie	page 32
greek jar fountain	page 30
guillotine	page 17
hierarchy	page 17
honey pot	page 18
hybrid 2-part	page 37
hybrid 3-part	page 37
i	page 26
I fountain with fire	page 8
I with ball	page 26
ion	page 41
joli	page 21
jug	page 29
lady	page 41
large olive jar	page 30
large vase with wok	page 33
linear	page 21
lion	page 38
liveo	page 34
marinus	page 34
merritt	page 33
mini i	page 26
mini I with ball	page 26
mini rubix and wok	page 42
mini vase	page 33
mini vortex	page 14
mini vortex with ball	page 14
monolith	page 21
monolith with ball	page 21
moon	page 18
nova	page 13
obelisk fountain	page 25
oblique	page 25
oblique rectangular fire table	page 8
oblique round fire table	page 8
oblique square fire table	page 8
oblique with ball	page 25
obtuse	page 22

drum with ball

page 36

obtuse with ball	page 22
pillar	page 41
pompei	page 45
propane tank holder	page 8
ribbed monolith	page 13
ridgeway	page 45
ripple vase	page 30
rocket	page 17
round scallop	page 28
rubix and wok	page 42
rubix and wok with riser	page 43
sanctuary 1	page 6
sanctuary 2	page 7
sanctuary 3	page 7
saucer	page 17
scallop monolith	page 13
servius	page 40
small olive jar	page 30
small vase	page 33
small wok with pedestal	page 42
spindle	page 19
spire	page 26
spire with ball	page 26
square scallop	page 27
steam	page 30
tagai	page 41
tower	page 25
tri-level jug with planter	page 29
trophy	page 17
trunk	page 33
tuscany with riser	page 44
tuscany without riser	page 45
twelve-side	page 14
venetian	page 34
vertical canyon	page 18
vortex	page 14
vortex fountain with fire	page 9
vortex with ball	page 15
water trough	page 38
zig zag	page 13



benches

avalon bench	page 49
canal bench	page 46
geneva bench	page 48
gist bench	page 46
moris bench	page 46
poltrona lounge chair	page 49
vaci bench	page 47
veneto bench	page 48
vienna bench	page 47

tables

piazza bistro table with stools	page 50
piazza table with fire	page 51
piazza table with stools	page 50

statuary

amphora pedestal	page 54
big buddha sculpture	page 53
buddha head sculpture - large/small	page 53
buddha head sculpture - XL	page 52
caspian table	page 54
obelisk statue	page 53
sitting buddha sculpture	page 53
spheres	page 54
tiki statue - large	page 55
tiki statue - small	page 54

planters

alora planter	page 57
amphora planter	page 66
augusto planter	page 57
bliss planter	page 57
classic wall planter	page 62
corso planter	page 57
cross wok planter	page 68
dalton planter	page 56
dolabra planter	page 66
doloroga planter	page 58
fermi planter	page 58
greek planter	page 63
harvest planter	page 62

jug planters	page 67
madison panter	page 59
madrid planters	page 58
majestic planter - large	page 65
majestic planter - medium	page 65
majestic planter - small	page 65
mazzini planter	page 58
modern rectangular planter	page 61
mungo planter	page 66
napoli planter	page 69
oblique planters	page 61
ovale planter - large	page 65
ovale planter - medium	page 65
ovale planter - small	page 65
ovate planter	page 62
piazza planter - medium	page 57
piazza planter - small	page 57
prato planter	page 69
preston planter	page 60
quirnali planters	page 66
sacra planter	page 61
sienna planter	page 61
taranto planter	page 69
teacup planter	page 66
twelve sided planter	page 61
venetian planter	page 64
weave planter	page 61
wok planter with pedestal	page 62
wok planters	nage 69

ONLINE CATALOG

Our catalog can be viewed on our website at anytime by going to www.gistproducts.com and navigating to the catalog button on the front page. You can also scan the QR code to be taken directly to the catalog.





PRODUCT CATALOG

GISTPRODUCTS.COM | (623) 233-5240